KHADIR MOHIDEEN COLLEGE ADIRAMPATTINAM



Annual Quality Assurance Report FOR THE YEAR 2015–16

SUBMITTED TO



NATIONAL ASSESSMENT AND

ACCREDITATION COUNCIL - BANGALORE

Part – A

1. Details of the Institution

1.1 Name of the Institution KHADIR MOHIDEEN COLLEGE 1.2 Address Line 1 SETHU ROAD (ECR) Adirampattinam Address Line 2 Adirampattinam City/Town Tamil Nadu State Pin Code 614 701 principal@kmcadirai.org Institution e-mail address Contact Nos. 04373 242236 Head of the Institution: Dr. A. Jalal Tel. No. with STD Code: 04373 242236 Mobile: 94438 64357 Name of the IQAC Co-coordinator: Prof. N. Veerapandian

Mobile:	94886 54710
IQAC e-mail address:	iqac@kmcadirai.org
1.3 NAAC Track ID	
1.4 NAAC Executive Committee N	No. & Date:
	EC/57/RAR/73 dated 30.11.2011

1.5 Website address:

www.kmcadirai.org

Web-link of the AQAR:

http://www.kmcadirai.org/AQAR2015-16.pdf

1.6 Accreditation Details

SI. No.	Cycle	Grade	CGPA	Year of Accreditation	Validity Period
1	1 st Cycle	B++	80.1	2005	27- 07- 2010
2	2 nd Cycle	В	2.69	2011	29 - 11 - 2016

1.7 Date of Establishment of IQAC:

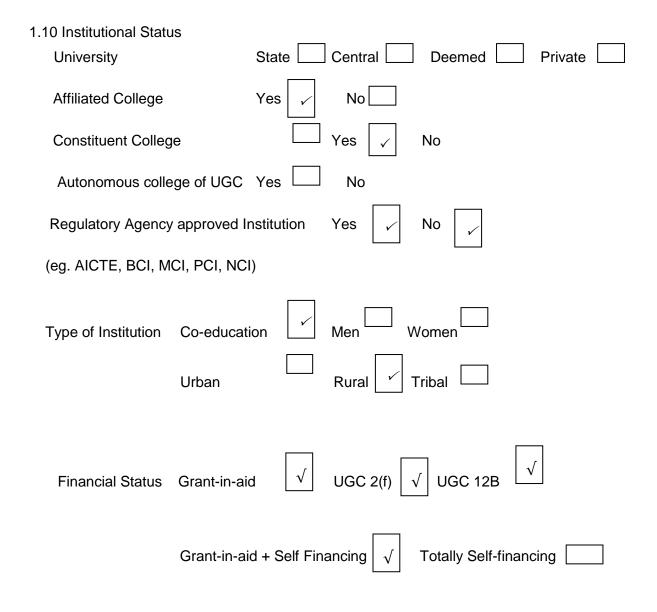
23.06.2005

1.8 AQAR for the year

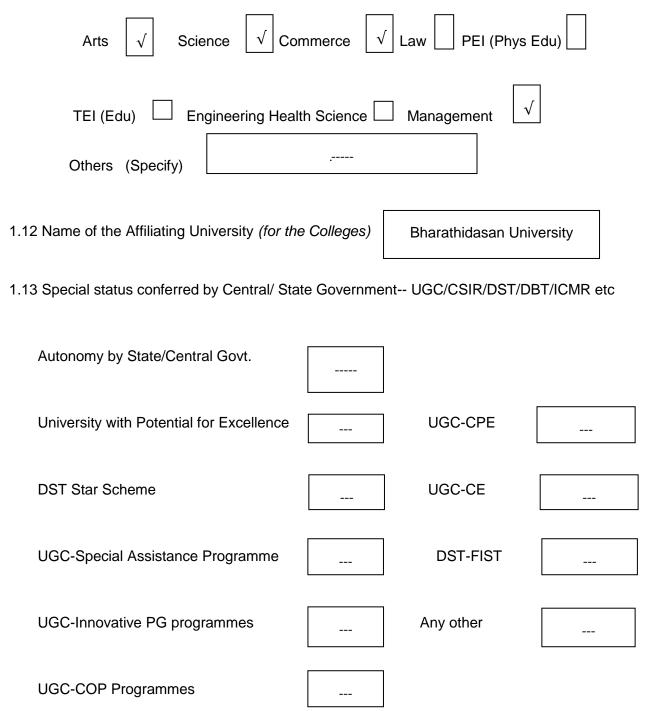
2015 -2016

1.9 Details of the previous year's AQAR submitted to NAAC after the latest Assessment and Accreditation by NAAC (*(for example AQAR 2010-11submitted to NAAC on 12-10-2011)*

- i. AQAR 2013- 14 Submitted to NAAC on 06.04.2018
- ii. AQAR 2015 -16 Submitted to NAAC on 06.04.2018



1.11 Type of Faculty/Programme



2. IQAC Composition and Activities

2.1 No. of Teachers	8
2.2 No. of Administrative/Technical staff	3
2.3 No. of students	8
2.4 No. of Management representatives	1
2.5 No. of Alumni	4
2. 6 No. of any other stakeholder and community representatives	3
2.7 No. of Employers/ Industrialists	2
2.8 No. of other External Experts	1
2.9 Total No. of members	30
2.10 No. of IQAC meetings held	4
2.11 No. of meetings with various stakeholders Non-Teaching Staff Students 1	s: 1 No. Faculty 4 1 Alumni Others
2.12 Has IQAC received any funding from UG If yes, mention the amount	C during the year? Yes Volume No Rs 3,00,000 Received on 2 nd April 2014 but utilized during 2015 -16
2.13 Seminars and Conferences (only quality	related)
(i) No. of Seminars/Conferences/ Works	nops/Symposia organized by the IQAC
Total Nos. 0 International Na	ational State Institution Level
(ii) Themes	

2.14 Significant Activities and contributions made by IQAC

- Motivated the faculties to do research works.
- Conducted bridge course for fresher.
- Created of a conducive atmosphere for Teacher and Learner.
- Quality of curriculum, teaching, Learning and evaluation were improved based on feedback from the students

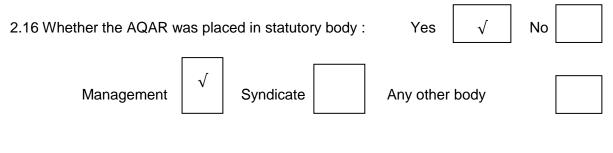
2.15 Plan of Action by IQAC / Outcome

The plan of action chalked out by the IQAC in the beginning of the year towards quality

enhancement and the outcome achieved	d by the end of the year *
--------------------------------------	----------------------------

Plan of Action	Achievements			
• To increase the number of research departments	• Introduced Management course in Post Graduate (M.B.A) and B. Sc Physics			
 To take necessary steps to enhance the research fund by applying for more number of minor and major research projects 	• 2 Major, 4 Minor research projects have been completed Proposals have been submitted 1 Major and 1 Minor projects			
 To improve the spiritual and moral standards of faculties and students 	 Deeniyath classes – once in a month Meelad Nabi celebrated Essay and quiz competitions are conducted for students on moral and ethical topics 			
 To make efforts to get more placements for students in different sectors 	• Two campus recruitment drives were conducted. Muthoot Group, Chennai and Indian School of Science and Management, Chennai selected 10 Students out of 270 participants.			
	• 1 International, 3 National and 1 State level conferences were organised by Mathematics and Tamil Departments availing funds from Tamil Chemmozhi Peravai, Chennai and College.			
 To guide the departments and the faculty to conduct more number of seminars and conferences availing grants from funding agencies 	 1 Inter Collegiate Symposium (Smash – 16) has been organised by Computer Science department 9 Computers and 13 Laptops were provided to all departments. 1 browsing center has been established in Library 10 classrooms have been added to the existing 45 			
 To add more classrooms and equip every department with a Laptop. 	classrooms			

* Academic Calendar Attached for the year 2015-16 as Annexure-I



Provide the details of the action taken

The Management approved the plan of action and gave the consent to implement.

CRITERION – I

<u>1. Curricular Aspects</u>

1.1 Details about Academic Programmes

Level of the Programme	Number of existing Programmes	Number of programmes added during the year	Number of self-financing programmes	Number of value added / Career Oriented programmes
PhD	09		09	
PG	13	01	10	
UG	15	01 08		
PG Diploma	01		01	
Advanced Diploma				
Diploma				
Certificate				
Others (M. Phil)	09			
Total	47	02		
-		E		

Interdisciplinary	 	
Innovative	 	

1.2 (i) Flexibility of the Curriculum: CBCS/Core/Elective option / Open options: CBCS(ii) Pattern of programmes:

Pattern	Number of programmes
Semester	39
Trimester	-
Annual	_

- 1.3 Feedback from stakeholders* Alumni
 Parents
 Employers
 Students

 (On all aspects)

 Mode of feedback
 :
 Online
 Manual
 √
 - Feedback Analysis is enclosed as Annexure II
- 1.4 Whether there is any revision / update of regulation or syllabi, if yes, mention their salient aspects.

As per the norms of Bharathidasan University the syllabus is revised once in Three Years

1.5 Any new Department / Centre introduced during the year. If yes, give details.

No

CRITERION - II

2. Teaching, Learning and Evaluation

2.1 Total No. of permanent faculty

Total	Asst. Professors	Associate Professors	Professors	Others
59	18	41	0	0

2.2 No. of permanent faculty with Ph.D.

48

2.3 No. of Faculty Positions Recruited (R) and Vacant (V) during the year

Asst. Pr	ofessorS	Assoc Profes		ProfessorS		Professors Others		Total	
R	V	R	V	R	V	R	V	R	V
0	12	0	0	0	0	0	0	0	12

2.4 No. of Guest and Visiting faculty and Temporary faculty



2.5 Faculty participation in conferences and symposia:

No. of Faculty	International level	National level	State level
Attended	07	13	01
Presented papers	21	07	01
Resource Persons	02	03	00

2.6 Innovative processes adopted by the institution in Teaching and Learning:

- \checkmark Power point presentation
- \checkmark ICT enable teaching
- ✓ Group Discussion
- ✓ Conducting Quiz
- ✓ Industrial visits
- ✓ Assigning paper presentations to students.
- ✓ Conducting class rooms seminars by the students.

- 2.7 Total No. of actual teaching days during this academic year
- 2.8 Examination/ Evaluation Reforms initiated by the Institution (for example: Open Book Examination, Bar Coding, Double Valuation, Photocopy, Online Multiple Choice Questions)
 - ✓ The college is affiliated to Bharathidasan University and no changes could be made in the system of examination and evaluation.
 - ✓ Question banks are prepared subject wise, which are used for preparing the question paper.
- 2.9 No. of faculty members involved in curriculum 17 00 Restructuring / revision /syllabus development as member of Board of Study/Faculty/Curriculum Development workshop
- 2.10 Average percentage of attendance of students
- 2.11 Course/Programme wise distribution of pass percentage:

Title of the	Total no. of	Division					
Programme	students appeared	Distinction %	۱%	II %	III %	Pass %	
B.B.A	73	-	36.98	52.05	-	89.03	
B.Com	78	-	39.74	46.15	-	85.89	
B.A., Economics	30	-	66.66	16.66	-	83.32	
B.A., History	39	-	71.79	25.64	-	97.43	
B.Sc., Chemistry	38	-	42.10	5.2	-	47.30	
B.Sc., Computer Science	83	10.84	74.69	-	-	85.53	



00

B.Sc., Mathematics	73	26.02	65.75	1.36	-	93.13
B.Sc., Zoology	43	6.97	74.41	-	-	81.38
B.A., Eng. Lit	63	-	6.34	71.42	-	77.76
B.Lit., Tamil	16	-	50	37.5	-	87.5
B.C.A	28	10.71	60.71	-	-	71.42
M.Com.,	37	-	100	-	-	100
M.Sc., Zoology	17	5.86	94.12	-	-	100
M.Sc., Chemistry	27	-	33.33	-	-	33.33
M.Sc., Mathematics	29	10.34	83.75	-	-	93.09
M.Sc., Comp.Sci.	11	100	-	-	-	100
M.Sc., I.T						
M.C.A	57	43.85	49.12	-	-	92.97
M.A., Tamil	13	23.07	69.23	-	-	92.30
M.A., Economics	14	-	100	-	-	100
M.A., English	23	-	73.91	13.04	-	86.95
M.B.A	18	-	94.44	5.56	-	100
M.Phil., Commerce	21	38.09	57.14	-	-	95.23
M.Phil., Chemistry	19	100	-	-	-	100
M.Phil., Computer Science	21	57.14	38.09	-	-	95.23
M.Phil., Mathematics	16	56.25	43.75	-	-	100
M.Phil., Zoology	6	50	50	-	-	100
M.Phil., Management	19	89.42	10.53	-	-	100
M.Phil., Economics	7	-	71	29	-	100
M.Phil., English	13	100	-	-	-	100
M.Phil., Tamil	7	100	-	-	-	100
P.G.D.C.A	16	-	81.25	-	-	81.25

- 2.12 How does IQAC Contribute/Monitor/Evaluate the Teaching & Learning processes:
 - Faculty members are permitted to attend and present papers in state, national & international level seminar, symposia workshop & training programmes
 - Faculty members are encouraged to organize national & international conference.
 - Suggestions given by the stakeholders are processed to the statutory bodies for further action.
 - All academic & research activities of various departments are regularly monitored and recorded by IQAC.
 - Through continuous internal assignment, students are evaluated & necessary extra coaching classes are given to them.
 - Students are evaluated by giving assignments
 - Slow learners were given additional coaching

Faculty / Staff Development Programmes	Number of faculties benefitted
Refresher courses	03
UGC – Faculty Improvement Programme	00
HRD programmes	00
Orientation programmes	00
Faculty exchange programme	00
Staff training conducted by the university	00
Staff training conducted by other institutions	07
Summer / Winter schools, Workshops, etc.	02
Others	00

2.13 Initiatives undertaken towards faculty development

2.14 Details of Administrative and Technical staff

Category	Number of Permanent Employees	Number of Vacant Positions	Number of permanent positions filled during the Year	Number of positions filled temporarily
Administrative Staff	25	13	-	-
Technical Staff	-	-	-	-

CRITERION - III

3. Research, Consultancy and Extension

3.1 Initiatives of the IQAC in Sensitizing / Promoting Research Climate in the institution

- > IQAC guided with the department in organising conference, seminar and workshops.
- Encourage faculties to apply for Major and Minor research projects and seeking funding agencies like UGC and DST etc.
- > 2 Major and 4 Minor projects are going on.
- During this academic year 2 Minor projects are completed, one is sanctioned and 2 were submitted.
- Motivating faculties and students to participate in conferences, seminars and workshops.
- > Encouraging and guiding the teachers to publish research papers in peer reviewed journals

3.2 Details regarding major projects

	Completed	Ongoing	Sanctioned	Submitted
Number	2	1	0	1
Outlay in Rs. Lakhs	11.53	24.30	000	000


3.3 Details regarding minor projects

	Completed	Ongoing	Sanctioned	Submitted
Number	4		1	1
Outlay in Rs. Lakhs	7.4	000	000	000

3.4 Details on research publications

	International	National	Others
Peer Review Journals	88	18	00
Non-Peer Review Journals	01	02	00
e-Journals	11	00	00
Conference proceedings	01	04	00

3.5 Details on Impact factor of publications:




3.6 Research funds sanctioned and received from various funding agencies, industry and other organisations

Noture of the Droiget	Duration	Name of the	Total grant	Received			
Nature of the Project	Year	funding Agency	sanctioned				
Major projects	03	MOEF, DST	35,83,750	7,93,000			
Minor Projects	02	UGC	7,40,000	57,500			
Interdisciplinary Projects							
Industry sponsored							
Projects sponsored by the University/ College							
Students research projects (other than compulsory by the University)							
Any other(Specify)							
Total	05		43,23,750	8,50,500			
3.7 No. of books published i) W	/ith ISBN No	03 Chapte	ers in Edited B	ooks 01			
ii) W	ithout ISBN I	No. 01					
3.8 No. of University Departments receiving funds from UGC-SAP CAS DST-FIST DPE DBT Scheme/funds							
3.9 For colleges Autonomy INSPIRE		CPE CE	DBT Star Sc Any Other (s				
3.10 Revenue generated through consultancy							

3.11 No. of conferences organized by the Institution

Level	International	National	State	University	College
Number	01	03	01		01
Sponsoring Agencies	College	Tamil Chemmozhi Chennai	Department		Symposium by Computer Science Department



3.16 No. of patents received this year

Type of Patent		Number
National	Applied	
National	Granted	
	Applied	
International	Granted	
	Applied	
Commercialised	Granted	

3.17 No. of research awards/ recognitions received by faculty and research fellows Of the institute in the year

Total	International	National	State	University	Dist	College

3.19 No. of Ph.D. awarded by faculty from the Institution 13 3.20 No. of Research scholars receiving the Fellowships (Newly enrolled + existing ones). JRF 02 SRF Project Fellows Any other 1 3.21 No. of students Participated in NSS events: University level - State level - - 3.22 No. of students participated in NCC events: University level - International level - 3.22 No. of students participated in NCC events: University level 34 State level 3.23 No. of Awards won in NSS: University level - State level 3.23 No. of Awards won in NCC: University level - State level 3.24 No. of Awards won in NCC: University level State level 3.24 No. of Awards won in NCC: University level State level 3.25 No. of Extension activities organized University forum College forum 01 Any others	w	o. of faculty from the ho are Ph. D. Guides nd students registered		35 102				
JRF 02 SRF Project Fellows Any other 1 3.21 No. of students Participated in NSS events: University level - State level - National level - International level - 3.22 No. of students participated in NCC events: University level 34 State level National level 15 International level National level - State level State level 3.24 No. of Awards won in NCC: University level State level National level National level State level National level State level National level State level National level State level State level National level State level National level	3.19 No	. of Ph.D. awarded by	y faculty from	n the Instituti	ion	13		
University level _ State level	3.20 No			7			-	
National level International level 3.22 No. of students participated in NCC events: University level 34 State level National level 15 International level 3.23 No. of Awards won in NSS: University level State level 3.23 No. of Awards won in NSS: University level State level 3.24 No. of Awards won in NCC: University level State level	3.21 No	of students Participa		г		Sto		
3.22 No. of students participated in NCC events: University level 34 State level National level 15 International level 3.23 No. of Awards won in NSS: University level - State level - National level - International level - 3.24 No. of Awards won in NCC: University level State level 3.25 No. of Extension activities organized University forum College forum 01 Any others			Univer		-	518	le level	-
University level 34 State level National level 15 International level 3.23 No. of Awards won in NSS: University level - State level - National level - International level - 3.24 No. of Awards won in NCC: University level State level National level State level National level International level 3.25 No. of Extension activities organized University forum College forum 01 NCC 02 NSS Any others			Nation	nal level	-	Int	ernational level	-
National level International level 3.23 No. of Awards won in NSS: University level - National level - International level - 3.24 No. of Awards won in NCC: - International level - 3.24 No. of Awards won in NCC: - State level - 3.25 No. of Extension activities organized - International level - 3.25 No. of Extension activities organized - O1 Any others -	3.22 No	of students particip				S	tate level	
University level - State level - National level - International level - 3.24 No. of Awards won in NCC: University level State level National level State level International level 3.25 No. of Extension activities organized University forum College forum 01 NCC 02 NSS Any others			Natio	nal level	15	In	ternational level	
National level - International level - 3.24 No. of Awards won in NCC: University level State level University level State level National level International level 3.25 No. of Extension activities organized University forum College forum 01 NCC 02 NSS Any others	3.23 No	. of Awards won in N		sity level	-	Sta	te level	
3.24 No. of Awards won in NCC: University level State level National level International level 3.25 No. of Extension activities organized University forum College forum				, i	_			
National level International level 3.25 No. of Extension activities organized University forum O2	3.24 No	. of Awards won in N	CC:	ſ			L	
3.25 No. of Extension activities organized University forum College forum01 NCC NSS Any others				- F				
University forum College forum01			Nation	allevel		Inte	ernational level	
NCC 02 NSS Any others	3.25 No	of Extension activitie	es organized		_			
NCC 02 NSS 02 Any others		-	C	ollege forum	ר	01		
		NCC	02	NSS	F	02	Any others	

- 3.26 Major Activities during the year in the sphere of extension activities and Institutional Social Responsibility
 - ✓ Fine Arts club, English Literary Association, Chemistry forum, Commerce Association conduct many literary and skill – raising competitions to bring out the latent talents of Students.
 - ✓ Inter collegiate competitions by Tamil and Commerce Departments and Intra College Competitions by CHEMFEST 2016, SMASH 2016.
 - ✓ Tree plantation
 - ✓ Anti tobacco rally
 - ✓ Clean India
 - ✓ Blood screening, donation camp and Health camps are conducted.
 - ✓ NSS special camp conducted and villages adopted.

CRITERION - IV

4. Infrastructure and Learning Resources

4.1 Details of increase in infrastructure facilities:

Facilities	Existing	Newly created	Source of Fund	Total
Campus area	17.18 Acre			
Class rooms	45	10	Management	55
Laboratories	12			
Seminar Halls	02			
No. of important equipments purchased (≥ 1-0 lakh) during the current year.				
Value of the equipment purchased during the year (Rs. in Lakhs)				
Others				

- 4.2 Computerization of administration and library
 - > The library and information center is fully computerized and bar-coded.
 - The library & ICT is functioning under access system. It is functioning from 9.00 AM to 4.30 PM including vacation & Saturdays

4.3 Library services:

	Existing		Newly	added	Total	
	No.	Value	No.	Value	No.	Value
Text Books	31740	3169103	301	122590	32041	3291693
Reference Books	889	344133	134	64401	1023	408534
e-Books	165809		165809		165809	

e-Journals	6237	5725	6237	5725	6237	5725
Journals	24	43519	23	64700	47	108219
Digital Database	-	-	-	-	-	-
CD & Video	53	-	-	-	53	-
Others (specify)	-	-	-	-	-	-

4.4 Technology up gradation (overall)

	Total Computers	Computer Labs	Internet	Browsing Centres	Computer Centres	Office	Depart -ments	Lapto p
Existing	135	03	01	00				00
Added	09	00	00	01				13
Total	144	03	01	01				13

- 4.5 Computer, Internet access, training to teachers and students and any other programme for technology up gradation (Networking, e-Governance etc.)
 - Internet facility for scholars and students.
 - Motivating scholars and students to access e journals e books and INFLIB NET to improve their research knowledge.
- 4.6 Amount spent on maintenance in lakhs :

i) ICT	1.7
ii) Campus Infrastructure and facilities	00
iii) Equipments	0.98
iv) Others	0.15
,	
Total:	2.79

CRITERION - V

5. Student Support and Progression

5.1 Contribution of IQAC in enhancing awareness about Student Support Services

- Admission counseling.
- Orientation programme was conducted at the beginning of the year by the library. Examination & placement cell.
- > Tutor ward monitoring system.
- ➢ Soft skill development.
- Communication skill development.
- Self development programmes ICWAI, ACS.
- ➢ Guest lectures, seminars, workshop, training program etc.
- Scholarship facilities meritorious, economically backward class etc.
- ▶ Enrolment in NSS, NCC, sports & JRC.

5.2 Efforts made by the institution for tracking the progression

- The placement cell regularly conduct campus interviews for the students those who are interested.
- All departments maintain registers for recording the progress of the students & the progress report of CIA I & II.

5.3 (a) Total Number of students

UG	PG	Ph. D.	Others (M. Phil)
2049	555	39	146

- (b) No. of students outside the state
 - (c) No. of international students

11	

Men	No	%	Women	No	%
-	1271	45.57		1518	54.42

	Last Year				This Year							
General	SC	ST	OBC	Physically Challenged	Total	General SC ST OBC Physically Others				Others	Total	
09	590	0	1900	22	2521	09	587	0	2154	00	39	2789

Demand ratio 1: 1.6 Dropout % 8

5.4 Details of student support mechanism for coaching for competitive examinations (If any)

- On campus and off- campus coaching is given.
- Model tests has been conducted
- Faculty of the departments motivate and coach interested students to appear for competitive examinations.
- NET, SET coaching is arranged for science student

No. of students beneficiaries



5.5 No. of students qualified in these examinations

NET	 SET/SLET	02	GATE	 CAT	
IAS/IPS etc	 State PSC		UPSC	 Others	

5.6 Details of student counselling and career guidance

• Students' welfare and counselling centre conduct many counselling programmes for students by inviting experts from different areas. Weaker sections of students in studies and who show different behaviour in attitude will be given special counselling.

No. of students benefitted



5.7 Details of campus placement

	On campus	Off Campus	
Number of Organizations Visited	Number of Students Participated	Number of Students Placed	Number of Students Placed
2	270	10	122

5.8 Details of gender sensitization programmes

- ✓ Health camps conducted
- ✓ Separate room for women NCC cadets.
- ✓ Separate NSS wing for girls students started.

5.9 Students Activities

5.9.1 No. of students participated in Sports, Games and other events

State/ University level	3 Na	ational level		International level	-
No. of students participa	ated in cu	ltural events			
State/ University level	-	National level	-	International level	-

5.9.2 No. of medals /awards won by students in Sports, Games and other events

Sports: State/ University level	12	National level	-	International level	-
Cultural: State/ University level	-	National level	-	International level	_

5.10 Scholarships and Financial Support

	Number of students	Amount
Financial support from institution		
Financial support from government	1105	43,32,352
Financial support from other sources (Faculty Members)	15	10,000
Number of students who received International/ National recognitions		

5.11	Student organised / initiatives			
Fairs	: State/ University level	National level	 International level	
Exhibi	tion: State/ University level	National level	 International level	
5.12	No. of social initiatives undertaken	by the students		

- NCC, Leo Club NCC and the voluntary blood donors association of our college carried out the following social activities
- > Blood donation (With an aim "Donate Blood : Save Life "
- Tree plantation

5.13 Major grievances of students (if any) redressed:

- Number of RO water facilities increased.
- Separate room for women NCC cadets.

CRITERION - VI

6. Governance, Leadership and Management

6.1 State the Vision and Mission of the institution

Vision
 To inculcate religious and moral values in students and impart training to them so as to have an all-round development of their personality.
Mission
To provide cost-effective and quality higher education to cater the educational needs of the Muslim community and other socially and economically disadvantaged students including the fishermen folks.
✓ To strive to achieve excellence in quality teaching, learning and research.
✓ To cherish innovation and resourcefulness to promote economic and community development through enterprising spirit and productive partnership.
To attract and support multifariousness in education.
To strengthen the community and industry relationship by providing programmes and services in response to our constitutional needs.
To develop leadership quality in students.

6.2 Does the Institution has a management Information System

NO

6.3 Quality improvement strategies adopted by the institution for each of the following:

6.3.1 Curriculum Development

- Considering the feedback of alumni
- Annual academic council meet conducted

6.3.2 Teaching and Learning

- ✓ Chalk & talk method
- ✓ Lab classes
- ✓ Group discussion
- ✓ Conducting Quiz
- ✓ Guided library learning
- ✓ Encouraged to attend seminar / Conferences / symposium / Quiz competition
- ✓ Encouraged to attend workshops / training programmes.
- ✓ Industrial visits.

6.3.3 Examination and Evaluation

Continuous Internal Assessment is followed through internal examination, assignment, seminar and attendance.

6.3.4 Research and Development

- In every Department research committee is functioning.
- The research core committee during its periodical meetings discusses all matters related to the requirements regarding research.

6.3.5 Library, ICT and physical infrastructure / instrumentation

- ➢ Fully automated
- Regular and balances updating of study materials.

6.3.6 Human Resource Management

• Man power is planned based on the student strength and workload of the staff required for academic and administrative work.

6.3.7 Faculty and Staff recruitment

✤ As per the guidelines of university grants commission (UGC) and state government the staff recruitment is done. 6.3.8 Industry Interaction / Collaboration

M .Sc Zoology, M.C.A and M.B.A students are involved in industry interaction for their • project work.

6.3.9 Admission of Students

- Publishing the annual prospectus.
- > Advertising in local regional and national dailies.
- > Transparency in admission is ensured by preparing the merit list, based on the government norms.

6.4 Welfare schemes for

Teaching	The loan ceiling offered by Staff Thrift Society has been enhanced from Rs 5 lahks to Rs 7 lakhs
Non teaching	The loan ceiling offered by Staff Thrift Society has been enhanced from Rs 5 lahks to Rs 7 lakhs
Students	

6.5	Total	corpus	fund	generated	
0.0	rotai	oorpus	Turiu	generatea	

6.6 Whether annual financial audit has been done

Yes	No

6.7 Whether Academic and Administrative Audit (AAA) has been done?

Audit Type	External		Internal	
	Yes/No	Agency	Yes/No	Authority
Academic				
Administrative				

6.8 Does the University/ Autonomous College declares results within 30 days?

 For UG Programmes
 Yes
 No

 For PG Programmes
 Yes
 No

6.9 What efforts are made by the University/ Autonomous College for Examination Reforms?

 Affiliated to Bharathidasan University and carried out the reforms given by authority then and there

6.10 What efforts are made by the University to promote autonomy in the affiliated/constituent colleges?

6.11 Activities and support from the Alumni Association

- ✤ Alumni meeting are regularly conducted.
- Feedbacks collected from alumni for further improvement.
- ♦ By conducting workshop for the non teaching staff related to office automation.

6.12 Activities and support from the Parent – Teacher Association

- Parent meeting are regularly conducted.
- Feedbacks collected from parents for further improvement.

6.13 Development programmes for support staff

• By conducting workshop for the non – teaching staff related to office automation.

6.14 Initiatives taken by the institution to make the campus eco-friendly

- ✤ Rain water harvesting.
- Solid waste management.
- ✤ Green campus by planting of trees.
- Eco club of our college creating awareness by conducting various programmes.

CRITERION - VII

7. Innovations and Best Practices

- 7.1 Innovations introduced during this academic year which have created a positive impact on the functioning of the institution. Give details.
 - Interactive Teaching
 - Sense of Humour lovely and delightful personalities
- 7.2 Provide the Action Taken Report (ATR) based on the plan of action decided upon at the beginning of the year
 - ✓ Library facilities improved

7.3 Give two Best Practices of the institution (please see the format in the NAAC Self-study Manuals)

- 1. The placement cell has been working round the clock and successfully placed (10 on campus and off campus 122)
- 2. The college campus has been made plastic free.

7.4 Contribution to environmental awareness / protection

1. Rain Water Harvesting Awareness is taught to all I year UG students

- 2. Separation of bio-degradable and bio-non-degradable waste.
- 3. Increasing the green area of the campus

7.5 Whether environmental audit was conducted?	Yes		No	
--	-----	--	----	--

7.6 Any other relevant information the institution wishes to add. (for example SWOT Analysis)

Institutional Strengths

- The college campus is clean and neat
- Good Student strength and high demand ration
- Regular meetings of statutory bodies and records are maintained in the college
- Committed and sincere staff members offering quality education
- Able administrative staff

Institutional weakness and opportunities

- Students especially women from rural background not having the needed competency in English
- Alarming number of self financed colleges

8. Plans of institution for next year

- ✓ To send proposals for projects and seminars
- ✓ To involve more number of students in society related activities
- ✓ To take efforts to improve the communicative skill of students
- ✓ Awareness programme to control use of plastic materials in the campus
- ✓ To encourage faculty members to conduct more international and national conferences

Name N.VEERAPANDIYAN

NU

Signature of the Coordinator, IQAC

Name Dr. A. MOHAMED MOHIDEEN

Signature of the Chairperson, IQAC PRINCIPAL KHADIR MOHIDEEN COLLEGE ADIRAMPATTINAM



Annexure - I

ACADEMIC CALANDER FOR THE YEAR 2015-16

MONTH	DATE	PROGRAMME
	14-06-2015	College Reopens
June	15-06-2015	Academic Council Meeting
	17-05-2015	IQAC Meeting
Inder	02-07-2015	Chemistry Forum Inauguration
July	26-07-2015	I Cycle Test for CIA begins
August	02-08-2015	Commerce Association - Inauguration
August	23-08-2015	II Cycle test-Mid-semester exam begins
	02-10-2015	Founder's Day Celebrations
	04-10-2015	IQAC Meeting
	05-10-2015	Academic Council Meeting
October	14-10-2015	English Literary Association Inauguration
	19-10-2015	Model Examination Begins
	29-10-2015	Last date for submission of CIA marks
	31-10-2015	Last working day for odd semester
November	01-11-2015	Odd Semester Study holidays begins
INOVEIIIDEL	29-11-2015	College Reopens for II Semester
December	02-12-2015	IQAC Meeting
December	27-12-2015	Cycle Test I for CIA begins

	1	-
February	07-02-2016	II Cycle Test for CIA – Mid-semester examination begins
	08-02-2016	Academic Council Meeting
	01-03-2016	Inter Collegiate Literary Competitions – i/c Tamil Department
	03-03-2016	Sports Day
	06-03-2016	SMASH - 2016 Comp. Sci. Dept. Competitions
	10-03-2016	Mutthamizh Vizha
March	20-03-2016	Commerce Association - Valedictory Function
	24-03-2016	College Annual Day
	27-03-2016	Celebrations of CHEMFEST – 2016
	28-03-2016	Model Examination Begins
	29-03-2016	IQAC Meeting
	30-03-2016	Academic Council Meeting
	31-03-2016	Annual Convocation
	06-04-2016	English Literary Association - Annual Function
April	12-04-2016	Last date for submission of CIA marks
	13-04-2016	Last working day
	14-04-2016	Even Semester Study Holidays begins

Annexure – II

STUDENT FEEDBACK ANALYSIS FOR THE YEAR 2015-16

Number of Faculty Evaluated	Excellent	Very Good	Good	Average
125	20	43	57	5
100%	16%	34.4%	45.6%	4%